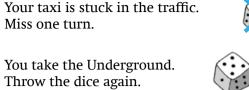
Game 4: The London Game!

This is what you must do on your trip:

Throw the dice again.



Your taxi is stuck in the traffic. Miss one turn.



Read what you must do. And then do it!

4 Thames Clipper You take the boat to the London Eye. Go to 16.

6 Hyde Park You stop to have a picnic and play frisbee. What other activities can you do in a park? Name three.

8 Buckingham Palace Do you know who lives in this palace? Say two names.

9 Madame Tussauds Which famous person would you like to see in this museum?

11 London Zoo You go on a tour through the zoo. Which animals can you see in a zoo? Name three.

13 Piccadilly Circus You go shopping in a department store

and buy a lot of clothes. Name four different 'clothes' words.

14 Big Ben Your little sister asks you about Big Ben. What is it?

16 The London Eye Act the London Eye: Stand up, cross your legs and make a circle with your arms.

23 The Globe What can you tell your family about the Globe Theatre? Name three facts.

26 St. Paul's Cathedral You go to the top and enjoy the fantastic view over London. What can you see? Name five things.

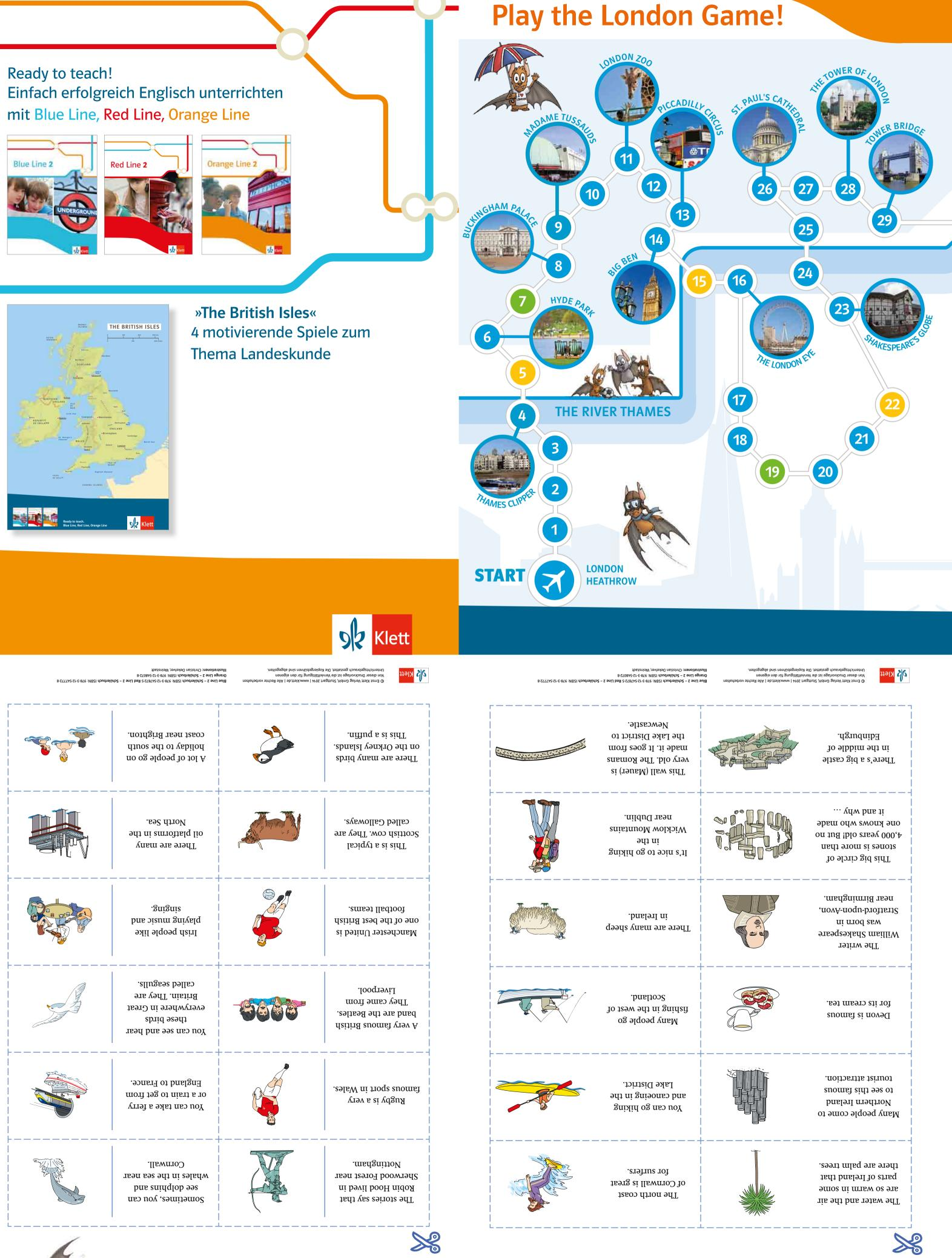
28 The Tower of London Name two facts about the Tower of London.

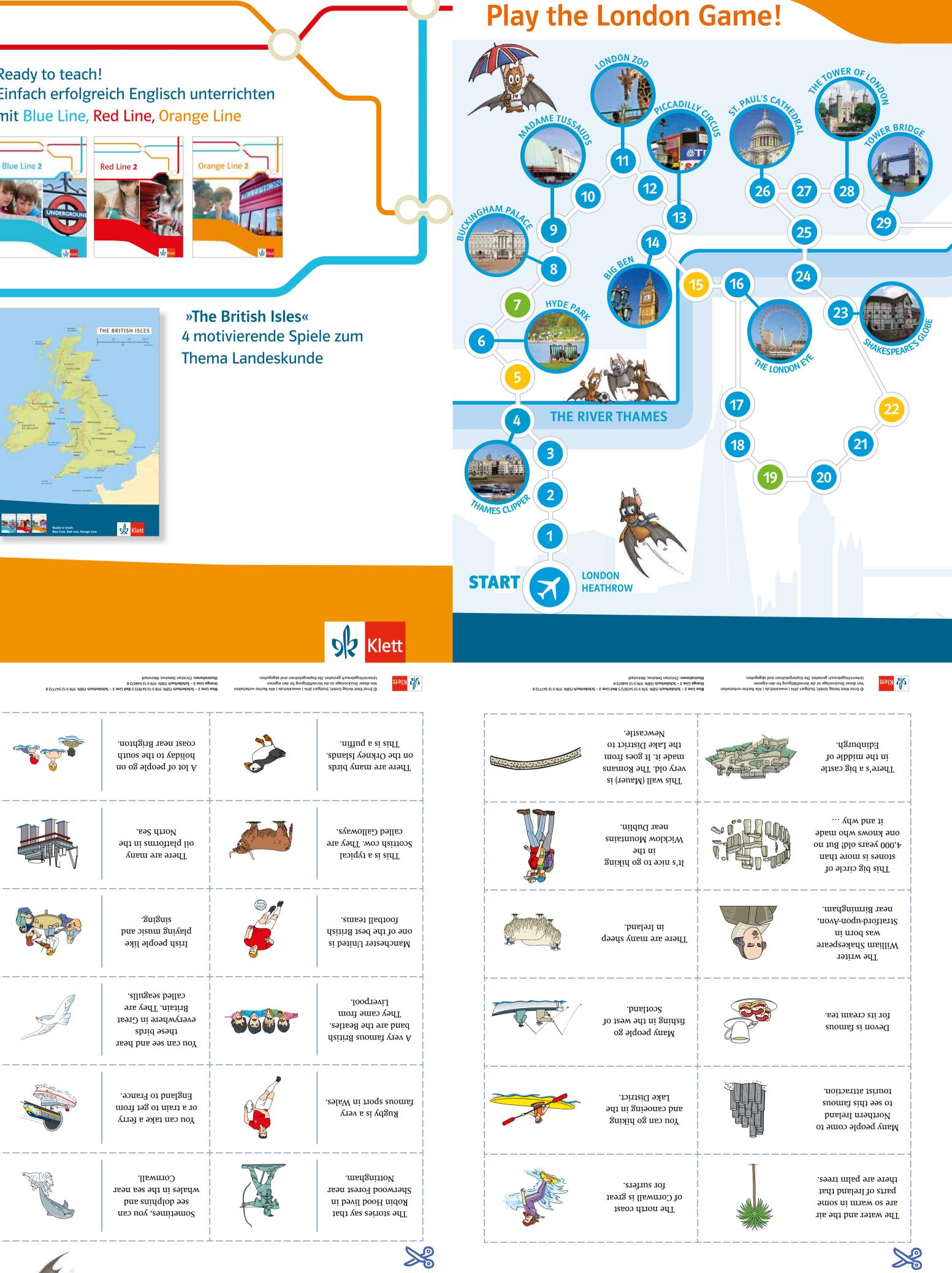
29 Tower Bridge A woman asks you where you come from. Tell her where you're from and what she can visit there.

35 Canary Wharf You take the boat to Greenwich. Go to 41.

38 Mudchute Farm Oh dear! You left your camera in Hyde Park! Go back to 7.

40 The Cutty Sark What do you know about Jim Preston and the Cutty Sark? Say three things.







W 501221 (01/2015)

Ernst Klett Verlag GmbH Postfach 10 26 45, 70022 Stuttgart, Telefon 0711 · 66 72 13 33, Telefax 0711 · 98 80 90 00 99

| www.klett.de | | | |
|----------------------------------------------------------------------------------------------------------|---------------------------------------------------------------------------------------------------------------------------------------------|------------------------------------------------------------------------------------------------------------------------------------------------------------------------------------------------------------------------------------------------|-------------------------|
| York; iStockphoto (TonyBaggett), Calgary, Alberta; shutterstock (Bikeworldtravel), New York, NY; iSto | Thinkstock (İStockphoto), München; Thinks ckphoto (davidf), Calgary, Alberta; iStockph to (naes), Calgary, Alberta; February Films (. | com (geckospake), New York; Fotolia.com (Renáta Sedm .tock (Purestock), München; Thinkstock (Elena Elisseeva oto (King_Louie), Calgary, Alberta; Corbis RF (RF/Image Andrew Kemp), London; February Films (Andrew Kemp) r, Hamburg |), München; Source), |
| | Ill ustrationen: Christian Dekelver, Weinstadt | .nəזlogagde bris nərhüdəgrəiqoX əlQ Jəststseg rhəusrdəgəzirhinərul | |

Von dieser Druckvorlage ist die Vervielfältigung für den eigenen 0range Line 2 - Schülerbuch ISBN: 978-3-12-548072-8 8/14 Line 2 – 5chülerbuch ISBV: - 2-5 Ared Line 2 – 2 Shullerbuch ISBV: - 2-2/3/2-2/-2-2/2-2/2-2/2-2/ © Ernst Klett Verlag GmbH, Stuttgart 2014 | www.klett.de | Alle Rechte vorbehalten \otimes



Orange Line 2: z356q

Red Line 2:

:2 əniJ ənla

716226

7i242ir

Geben Sie einfach den folgenden Code ein:

auch online auf www.klett.de

Alle Materialien finden Sie

 Σ

| A lot of people go on holiday to the south |
|-----------------------------------------------------------------------------------------------------|
| There are many oil platforms in the North Sea. |
| Irish people انلاف playing music and عانعيني. |
| You can see and hear these birds everywhere in Great Britain. They are called seagulls. |
| You can take a ferry or a train to get from England to France. |
| Sometimes, you can see dolphins and whales in the sea near Corwall. |

Where is it?



book. Put it on the table. Find the map of the British Isles at the back of your The text is on one side, the picture is on the other side. Find a partner. Cut out the cards and put them together:

the other side. the first card, but your partner can't see the picture on hold them in your hand so that you can read the text on Each player gets 16 cards. Put your cards in a pile and

Partner A: Read the text on your first card to your

Partner B: Find the right picture on the map. partner. Don't show her or him the picture!

again later. Is it wrong? Put the card back in the pile. B can try Is it the right picture? Then B gets the card. **Partner A:** Look at the back of your card.

the picture on the map. Now B reads the text on her or his first card and A finds

Who has 16 cards first?

Steatsef adt s'odW :S sabl

the pictures. Put the text cards in a pile. Put the picture cards on the table so that you can see so that every text is a card and every picture is a card. British Isles on the table or the wall. Cut out the cards Make groups of three students. Put the map of the

Partner A: Have a look at the map at the back of your right place on the map. Who's the fastest? Partner B and C: Find the right picture and put it in the Partner A: Take a text card from the pile and read it.

picture). Now this student reads the next text to her or the student (B or C) gets the two cards (text and Is it the right picture and is it in the right place? Then

Is it wrong? Then the other student can find the right his partners.

picture and read the next text.

Who has the most cards in the end?

ND Klett

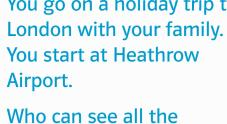
nen: Christian Dekelver, Weinstadt tsgebrauch gestattet. Die Kopiergebühren sind abgegoli Von dieser Druckvorlage ist die Vervielfältigung für den eigenen 8-270842-21-5-876: ISBN: 978-2-2 agresologies - 2 area of the second sec © Emst Klett Verlag GmbH, Stuttgart 2014 | www.klett.de | Alle Rechte vorbehalten

Ready to teach! Blue Line, Red Line, Orange Line

a bile of cards







London sights and be in

Game! You go on a holiday trip to

Welcome to the London





table so that you can't see the texts or pictures. card and every picture is a card. Put all the cards on the Find a partner. Cut out the cards so that every text is a

You get the card(s).

It's your turn.

Very good.

.592 sm t92

keep them and take another two cards. If not, turn them at the texts or pictures. Do they match? Then you can Partner A: Take two cards, turn them round and look

Partner B: It's your turn now! round again.

You're the winner!

Give me the cards,

You're right / wrong.

brease.

It's here.

Who has the most pairs in the end?



Ready to teach! Blue Line, Red Line, Orange Line

